

The Storm Study Guide



STUDY GUIDE CONTENTS

The Story	Pages	1 - 12
Exercises	Pages	13 - 27
Helpful Information	Page	28
Dictionary	Pages	29 - 30
Learn More English	Page	31
Answers	Page	32



The Storm

They were prepared for everything...



... except...



The Storm!

The Story

The Morning of the Picnic

Aku is going to the beach. Later on, she's going to meet her parents in the park for a picnic.









Aku leaves. Kojo is proud of his daughter!



Kojo and Alberto

A couple of hours later... Efie and Kojo's friends come over before the picnic. Kojo and his friend Alberto talk about boats.



You know what we need, Alberto? We need a boat, right here in New York City.



A fishing boat!





Efie and Isabel

Efie and Isabel change the topic. They talk about the picnic.



They are all prepared.





Weather Alert!

A warning about a serious storm comes on TV.



The TV announcer says: "An alert has been issued for a severe thunderstorm and possible tornado. These are very dangerous weather conditions. Stay indoors. Do not go outside."

Efie and Isabel listen to the weather alert. Everyone is worried.



Aku's phone rings. Efie goes to get it. She realizes something...

ring rin ring





The Storm Is Coming

What should they do?

That looks really bad. I'm going to the beach to find Aku.







Kojo and Alberto decide to go look for Aku.

28

My daughter's at the beach. Big waves... lightning... There's a huge storm coming!

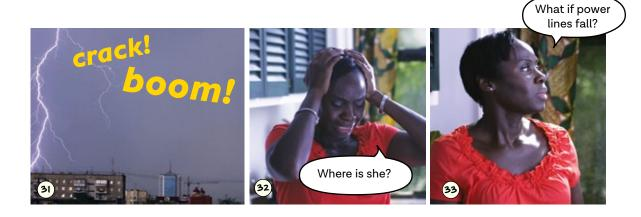




WE SPEAK NYC * SEASON 1

The Storm Is Here

The storm is worse than expected. Efie and Isabel are waiting. They are very worried.



Efie's phone rings. But the line goes dead...





... and the power goes out.





Mrs. Chen

The doorbell rings. Efie jumps up. It's Mrs. Chen, a neighbor.



Mrs. Chen sits at the kitchen table with Efie and Isabel. They talk about preparing for emergencies.





They talk about getting ready.



Yes, my husband always has extra batteries.

When there was that big hurricane, I bought extra food and water. I got ready. But this storm was so sudden. There was no time!

It pays to get ready, to be prepared all the time. Every storm is different!

Efie remembers some information about getting ready for emergencies. Aku brought it home from school.



45

A Few Months Ago



Some information they gave us in school about getting ready for emergencies... Go Bags, meeting places. In a Go Bag, you need copies of important documents, phone numbers and addresses of family and friends, a flashlight, bottled water...

Back to the Present...

Aku is still missing.









Kojo and Alberto Return



Isabel runs out to help. Kojo hugs Efie.



The Storm Is Over



Suddenly, the phone rings. It's Aku!





Aku Is Home!

Aku's friend's mother brings Aku home.



So when you heard there was a storm coming, you never left for the beach?







Who We Are

Complete the sentences. Follow the example.

Isabel • Kojo • Alberto • Aku • Mrs. Chen • Effe



 I'm <u>Efie</u>. I am Aku's mother. Kojo is my husband. Together, we organized a picnic with our friends. We made a checklist of things to bring. We are very prepared!

 My name is ______.
 I am Aku's father. I'm very proud of her. She's just like me—born to swim, born to fish!





3. My name is _____

This morning I'm going to the beach. In the afternoon, I'm going to the park. I'm meeting my parents there for a picnic. It's an action-packed summer day.



4. My name is ______ .

I made empanadas for the picnic. Efie made jollof rice. My husband made a cake. We have a lot of food. I can't wait for the picnic!

5. My name is _____

It's true... I made a cake, but now we may have to cancel the picnic. There's an emergency weather alert. It sounds serious!





6. My name is ______.

I live in the same building as Efie, Kojo and Aku. When there's an emergency, I check on my neighbors. We're all in the same boat, together!

Here are some other characters in The Storm. Watch the show and meet them.

a mother! i m going to be a father!

I'm going to be

What Happens?

Read the story on pages 1–12. Then complete the sentences. Follow the example.

	boats • beach • picnic
1.	Aku says goodbye to her parents and leaves for the <u>beach</u> .
2.	Kojo and his friend Alberto talk about
3.	Efie and her friend Isabel talk about the
	Stay indoors • rings • worried about storm alert • find • returns
4.	Suddenly, there's a on TV.
5.	The alert says, " Do not go outside."
6.	Efie and Kojo are Aku. She was going to the beach.
7.	They try to call Aku, but her phone in the bedroom. She forgot it!
8.	Kojo and Alberto go to her.
9.	Efie and Isabel stay home in case Aku
	terrible • line • nervous • power
LO.	The storm is It's worse than expected.
L 1 .	Efie and Isabel are waiting. They are very
12.	Efie's phone rings. It's Kojo. But the goes dead.

13. Then the _____ goes out.

comfort • alone • boat • information • getting ready

- **14.** A neighbor named Mrs. Chen comes over and the women talk about _______ for emergencies.
- **15.** Efie remembers some ______ that Aku gave her about preparing for emergencies.
- **16.** The women ______ each other.
- 17. Efie says, "I'm so glad I'm not _____."

18. Mrs. Chen says, "We're all in the same ______, together!"

call • without • picnic • warning • dark • missing

19. Kojo returns, but ______ Aku. He never got to the beach. There was too much wind and rain.

20. Finally, the storm ends, but Aku is still ______.

- 21. The sun is setting. It's going to be ______ soon.
- **22.** Then, there's a phone ______.
- **23.** It's Aku. She's okay. She didn't go to the beach. She heard the ______ about the storm.
- 24. When Aku comes home, they have the ______ on the floor in the apartment.

Where Is It?

Find these things in the story. Write the page number(s). Follow the example.



1.	Kojo's boat	page 1
	Alberto's boat	
3.	The Statue of Liberty	
4.	electric fan	
5.	Severe Weather Alert	
6.	radio	
7.	Aku's cell phone	
8.	lightning bolt	
9.	flashlight	
10.	Ready New York booklet	

Talking about Weather Emergencies

Find the meaning. Follow the example.

1. weather alert 5. Go Bag 9. Notify N	
2. hazardous 6. meeting place 10. blackou	ıt
3. a flood 7. evacuate 11. hurricar	ne
4. emergency8. shelter in place12. tornado)

	vater covering the streets r ground		when the electrical power goes out in a large area
ir	o leave a dangerous place n an emergency serious or dangerous		a fast-moving cloud that spins around and can knock down trees, turn over cars and destroy buildings
si	ituation that requires action very dangerous storm that		to stay where you are and not go outside in an emergency
st	tarts in the sea, with very trong winds (over 74 miles er hour) and heavy rain	1	a warning about dangerous weather conditions
	free system to get alerts y text message or email		a place to meet your family in case you are separated in an emergency
	bag with things you need a case you have to evacuate		dangerous

Talking about Emergencies with Mrs. Chen

Complete the sentences. Follow the example.

• containers • flushing • batteries • in case	 prepared fill flashlights hurricane
Mrs. Chen:	Okay. What can we do to be ready when they come back? First of all, do you have water?
Efie:	Water
Mrs. Chen:	Yes, it's good to have some (1) <u>in <i>Case</i></u> the water shuts off. Do you have any empty (2)?
Isabel:	And maybe we should (3) the bathtub. My mother always did that. Every time we had a big storm back home, she'd fill up the tub. For washing, for (4) the toilet.
Mrs. Chen:	And what about (5)? And extra batteries?
Efie:	Yes, my husband keeps extra (6) in the refrigerator. He says they last longer.
Mrs. Chen:	Very prepared. A wise man.
Isabel:	When there was that big (7), I bought extra food and water. I got ready. But this storm was so sudden. There was no time!
Mrs. Chen:	It pays to get ready, to be <mark>(8)</mark> all the time. Every storm is different!

Talking about Emergencies with Aku

Complete the sentences. Follow the example.



ready • important • emergencies water • information • evacuate

Efie:	What's this?		
Aku:	(2)	ormation they gave us	
	Go Bags, meeting place	S.	
Efie:	Go Bags?		
Aku:	Yeah, a Go Bag A bag o	of stuff you need in case yo	u have to
	(4)	. Look in the book.	
Efie:	Copies of (5)	documents, add	resses
	and phone numbers of family and friends, bottled		
	(6)	, a flashlight, and a change	e of clothes.

Good Question!

The family and friends are talking about getting ready for emergencies. They ask each other questions to get ready. Follow the example.



1. You are **Mrs. Chen**. Ask your neighbors if they have stored some water in case the water shuts off.

Do you have extra water in case of an emergency?

- 2. You are Efie. Ask your daughter if she knows where to meet the family in case of an emergency.
- **3.** You are **Kojo**. Ask your wife if she has copies of the family's important documents in a safe place.
- 4. You are Aku. Ask your mom and dad if they have the free service to get text or email message alerts about emergencies.
- 5. You are Isabel. Ask your husband if he is prepared in case of a blackout.
- 6. You are Alberto. Ask your wife if she has contact information for friends who can help in case of an emergency.

Lesson 8

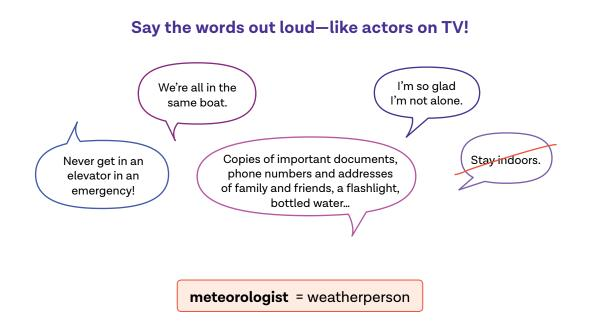
What Can You Say?

What can you say? Follow the example.

1. You are a meterologist. Tell people not to go outside in dangerous weather.

Stay indoors.

- 2. You are Isabel. Give advice about leaving a high-rise building in an emergency.
- 3. You are Aku. Tell your mom what to put in a Go Bag.
- 4. You are Efie. You are very glad that you are not by yourself.
- 5. You are Mrs. Chen. Say that everyone is in the same situation.



What Can You Do?

Match the problem with the solution. Follow the example.

Problem

- You think you live in a hurricane evacuation zone but are not sure.
- 2. You don't have an emergency plan.
- You live on a high floor and can't go down stairs easily.
- 4. You don't know your neighbors.
- You need to evacuate but you don't have a place to stay overnight.

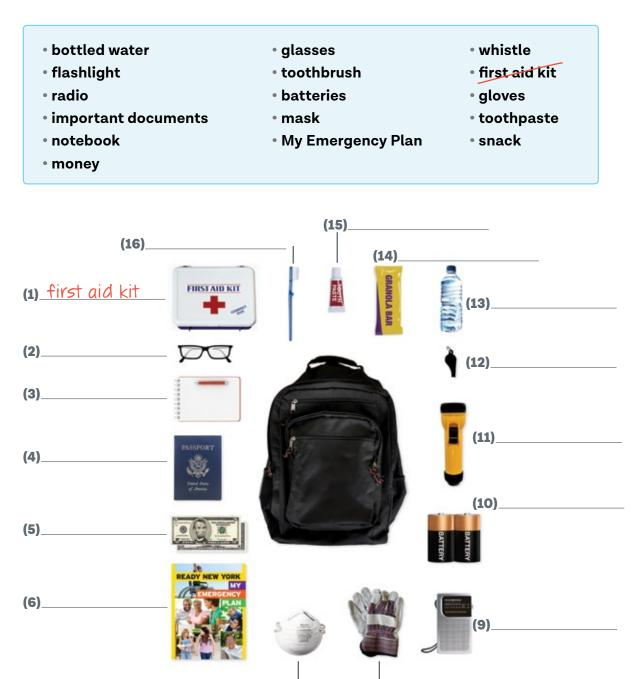
Solution

- Α • Call 311. Say: I need to evacuate and I don't have a place to stay overnight. Ask: Where is the nearest shelter? В Introduce yourself to at least two neighbors. Say: My name is... I live in... • Meet with family, friends or caregivers С to make a plan. • Get supplies for an emergency supply kit and a Go Bag. • Call 311. Say: Can I get information about getting ready for an emergency? Go to www.nyc.gov/readyny to get information about making a plan. D • Call 311 or go to www.nyc.gov/ knowyourzone to find out about your zone.
 - E

• In advance, find two people who can help move you in an emergency.

What's in Your Go Bag?

Match the words with the picture. Follow the example.



(8)

(7)

Watch the Show Who says it?

Watch The Storm. Listen carefully. Find out who says these lines.

				Who says it?
1.	"New York City is surro	ounded by water!"	_	
2.	"There's not a cloud in	the sky."		
3.	"If you're going out the I'm coming with you."		_	
4.	"This is no picnic, folk	s."		
5.	"I don't know what I w	ould do without you.'		
6.	"Let's call 311. They'll h	nave some good info	mation."	
7.	"l'm okay. I mean, we'r	e okay!"	_	
8.	"Batteries, flashlight	check, check!"	_	
9.	"It's good to be prepa	red, to have a plan."	_	
10.	"For a picnic Or for a	storm."	_	
11.	"In New York City, in ti we are all in the same		_	
TO				
	Efie	Sumi	Kojo	Announcer
	Alberto	Isabel	I	Mrs. Chen

Watch the Show What's going on?

What do you think is going on in these pictures?



Watch We Speak NYC • The Storm to find out what is going on.

Go to www.nyc.gov/WeSpeakNYC

Tell the Story

Use these words to tell a friend about The Storm.



Find ten words related to emergencies.

1.	6.
2.	7.
3.	8.
4.	9.
5.	10.

Word picture: www.wordle.net/

What You Can Do **To Get Ready for Emergencies**

Efie

Make a plan. Do it now! Talk to your family and friends about how to get ready. Write down names, addresses and



telephone numbers of important people. Buy supplies. Make copies of important documents and keep them in a safe place!

Aku

Pack a Go Bag. Everyone should have a Go Baga bag of things you need in case you have to leave in a hurry—to evacuate. Look at

the picture on page 24 to see what to put in your Go Bag.



Kojo

Choose a meeting place.

Know where you will meet family, friends or caregivers after an emergency in case you can't go home. Pick two places to meet: one outside your home and another outside your neighborhood.



Isabel

Put together an emergency supply kit. In some emergencies you can't go outside to get what you need. You should keep enough food and water at



home for at least three days. You should also have a flashlight and batteries. You need supplies for your health and for everyone in your family, too, including your pets!

Alberto

Get the information you need. There are many kinds of emergencies—weather, fire, health and

other kinds. Go to www. nyc.gov/readyny to learn about each one. Sign up for "Notify NYC" to get alerts. Keep your phone charged. And get a radio with batteries in case the power goes out.



Mrs. Chen

Create an emergency support group. You don't need to be alone in an emergency. Ask at least two people to be in your group: family, friends, neighbors, caregivers or coworkers. Remember, you will help each other in emergencies.



Become A Leader!

Help your community prepare for an emergency. Join the New York City Citizen Corps Council and learn about volunteer opportunities and how you can help. Go to nyc.gov/citizencorps or call 311 to find out more.

Dictionary: Translation of Key Words

En	glish	Español	中文
1.	an alert	una alerta	警报
2.	a blackout	un apagón	停电
3.	evacuate	evacuar	撤离
4.	evacuation zone	zona de evacuación	疏散区
5.	emergency	emergencia	紧急事故
6.	flashlight and batteries	linterna y baterías o pilas	手电筒和电池
7.	a flood	una inundación	洪水或水灾
8.	get ready	prepararse	做好准备
9.	hurricane	huracán	飓风
10.	NYC Office of Emergency Management (OEM)	Oficina para el Manejo de Emergencias de la Ciudad de Nueva York	纽约市应急管 理办公室
11.	a shelter	un refugio	避难所

Go to www.nyc.gov/We SpeakNYC to learn more.

Русский	বাংলা	العربية
тревога	সতর্কবার্তা	تخذير
отключение электроэнергии	বিদ্যুৎবিভ্রাট	إنقطاع التيّار الكهربائي
эвакуироваться	স্থানান্তরিত করা	الإخلاء
зона эвакуации	দুর্যোগের সময় স্থানান্তর করতে হবে এমন এলাকা	منطقة الإخلاء
чрезвычайная ситуация	আপাতকালীন অবস্থা	طوارئ
фонарик и батарейки	টর্চ ও ব্যাটারী	المصباح الومضي والبطّاريات
наводнение	বন্যা	الفيضان
приготовьтесь, подготовьтесь	প্রস্তুত থাকুন	إستعدّوا
ураган	ঘূর্ণিঝড়	الإعصار
Управление по чрезвычайным ситуациям г. Нью-Йорка	নিউ ইয়র্ক শহর অফিস অফ ইমার্জেন্সী ম্যানেজমেন্ট	مكتب إدارة الطوارئ بمدينة نيويورك
убежище	নিরাপদ আশ্রয়	ملجأ

What You Can Do To Learn More English

- Get together with friends who are learning English, too.
 Watch We Speak NYC together. Do the exercises together.
- Read the story out loud with a friend—like actors on TV! It's a good way to learn.
- Go to your local public library. To find the nearest library, call 311 or go to www.nypl.org, www.brooklynpubliclibrary.org or www.queenslibrary.org.
- If you have a high school diploma and want to improve your English and start college, go to www.clip.cuny.edu or www.cuny.edu.
- **W** Make a list of words and expressions you learned from **The Storm**.

Join a free conversation group to practice English and talk about preparing for emergencies and other important topics. For more information about where you can join a conversation group, go to the "We Speak NYC" website: www.nyc.gov/WeSpeakNYC.



Answers

Pages 13-14: Who We Are

- 1. Efie 4. Isabel
- 2. Kojo 5. Alberto
- 3. Aku 6. Mrs. Chen

Pages 15-16: What Happens?

- 1. beach
- 2. boats
- 3. picnic
- 4. storm alert
- 5. Stay indoors
- 6. worried about
- 7. rings
- 8. find
- 9. returns
- 10. terrible
- 11. nervous
- 12. line
- 13. power
- 14. getting ready
- 15. information
- 16. comfort
- 17. alone
- 18. boat
- 19. without
- 20. missing
- 21. dark
- 22. call
- 23. warning
- 24. picnic

Page 17: Where Is It?

- 1. page 1
- 2. page 2
- 3. page 2
- 4. pages 3, 8, 9, 11
- 5. page 4
- 6. page 4
- 7. page 4
- 8. page 6
- 9. page 8
- 10. page 9

Page 18: Talking about Weather Emergencies

- 1. a warning about dangerous conditions
- 2. dangerous

WE SPEAK NYC . SEASON 1

- 3. water covering the streets or ground
- 4. a serious or dangerous situation that requires action
- 5. a bag with things you need in case you have to evacuate

- a place to meet your family in case you are separated in an emergency
- 7. to leave a dangerous place in an emergency
- 8. to stay where you are and not go outside in an emergency
- 9. a free system to get alerts by text message or email
- 10. when the electrical power goes out in a large area
- 11. a very dangerous storm that starts in the sea, with very strong winds (over 74 miles per hour) and heavy rain
- 12. a fast-moving cloud that spins around and can knock down trees, turn over cards and destroy buildings

Page 19: Talking about

Emergencies with Mrs. Chen

- 1. in case
- 2. containers
- 3. fill
- 4. flushing
- 5. flashlights
- 6. batteries
- 7. hurricane
- 8. prepared

Page 20: Talking about Emergencies with Aku

1. information

- 2. ready
- 3. emergencies
- 4. evacuate
- 5. important
- 6. water

Page 21: Good Question

- 1. Do you have extra water in case of an emergency?
- Do you know where we should meet in case we are separated?
- 3. Do you have copies of our important documents in a safe place?
- 4. Did you sign up for "Notify NYC"?
- 5. Did you buy a flashlight and batteries?
- 6. Do you have Efie's and Kojo's telephone numbers?

Page 22: What Can You Say?

- 1. Stay indoors.
- 2. Never get in an elevator in an emergency!
- Copies of important documents, phone numbers and addresses of family and friends, a flashlight, bottled water...
- 4. I'm so glad I'm not alone.
- 5. We're all in the same boat.

Page 23: What Can You Do?

- 1. D 4. B
- 2. C 5. A
- 3. E

Page 24: What's in Your Go Bag?

- 1. first aid kit
- 2. glasses
- 3. notebook
- 4. important documents
- 5. money
- 6. My Emergency Plan
- 7. mask
- 8. gloves
- 9. radio
- 10. batteries
- 11. flashlight 12. whistle

14. snack 15. toothpaste

13. bottled water

16. toothbrush

Who Savs It?

1. Koio

5. Ffie

7. Sumi

9 Ffie

10. Isabel

11. Kojo

2. Alberto

3. Alberto

4. Announcer

6. Mrs. Chen

8. Mrs. Chen

Page 27: Tell the Story

Emergency words: safe,

There are other correct answers.

thunderstorm. blackout. fire.

information, dangerous, 311,

THE STORM • 32

shelter, warning, batteries

Page 25: Watch the Show:



